

BOOM Logistics Limited

Annual General Meeting 15 October 2004

Chairman

John Robinson

Review of FY2004





July 2003: Acquisition of Brambles Cranes Kalgoorlie.

October 2003: Acquisition of five further crane businesses spread

across Qld, NSW, Vic & WA.

Successful ASX listing, raising \$21m in new capital to fund acquisitions and provide working capital.

November 2003: Successful integration of newly acquired businesses.

December 2003: Exceeded half year financial forecast.

June 2004: Exceeded IPO forecasts.

FY04 Results



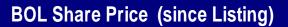


| \$m | 2004 Actual | 2004 IPO F'cast | % change |
|-------------------------------------|----------------|--------------------|-------------|
| Financial performance | | | |
| Operating Revenue | 83.8 | 73.1 | 15% |
| EBITDA | 20.0 | 18.6 | 8% |
| EBIT | 15.6 | 14.8 | 5% |
| Net Profit After Tax | 9.4 | 8.9 | 6% |
| | | | |
| Financial ratios | | | |
| Earnings per share (cents) | 11.8 | 10.9 | 8% |
| Dividend per share (cents) | 5.1 | 4.8 | 6% |
| Return on average shareholder funds | 26% | 25% | 1% |
| | | | |

Share Price Chart from IPO to September 30th 2004









BOOM is well positioned to begin the next growth phase





Consistent with our Strategic Intent to:

- Pursue geographical diversity Further develop our national presence through business acquisitions and organic growth.
- Continue diversifying our income sources.
- Enhance market recognition through our national branding program.
- Promote market differentiation through:
 - Safety process focus
 - Offer integrated lifting solutions
 - Equipment range
 - Operating depth & flexibility
 - Service quality
- Maintain focus on administration efficiency and corporate governance.




BOOM Logistics Limited

Annual General Meeting 15 October 2004

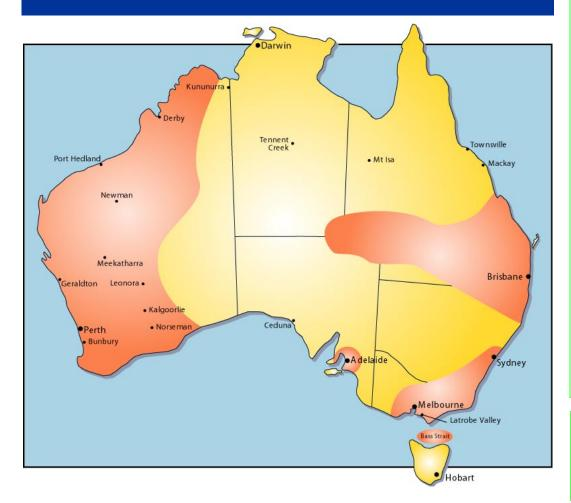
Chief Executive Officer Rod Harmon

BOOM's Profile





National Coverage – Depot Locations



Head Office/ Depots

VIC St Kilda Road (HO)
Laverton North

Brooklyn Braeside

Latrobe Valley

WA Welshpool

Kwinana

Geraldton

Leinster

Kalgoorlie

Port Hedland

Bunbury

NSW Port Kembla

QLD Hendra

Toowoomba Beenleigh

Rocklea

398 Employees

269 Cranes

16 depots

Providers of lifting solutions to Australia

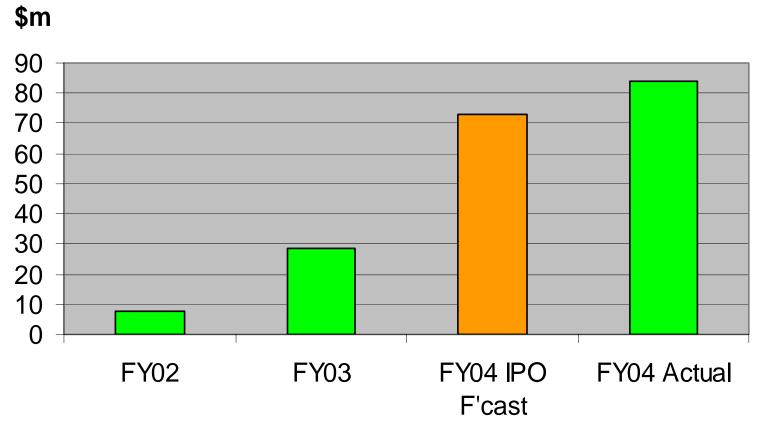
Page 7

Financial Highlights





Revenue (\$m)



11 times revenue growth from FY02 to FY04

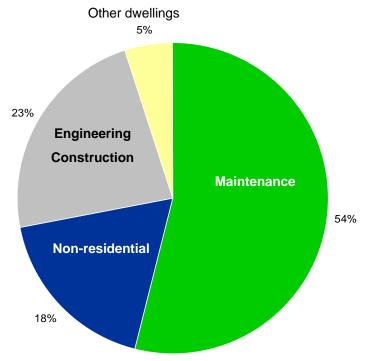
Revenue Segmentation



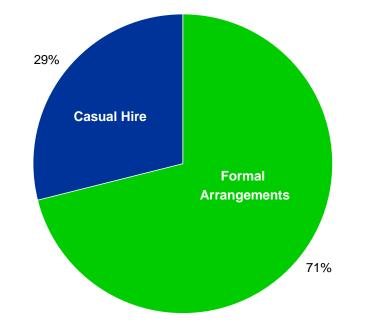


Total revenue segmentation (100% = \$83.8m)

Revenue under contract (100% = \$83.8m)



Maintenance is the major revenue segment



Providers of lifting solutions to Australia

Page 9



Outlook

Providers of lifting solutions to Australia

Page 10

Outlook





Organic Growth


- Solid economic outlook
- Strong growth in our chosen market sectors of:
 - Maintenance
 - Engineering Construction
 - Selective Non-Residential Construction.

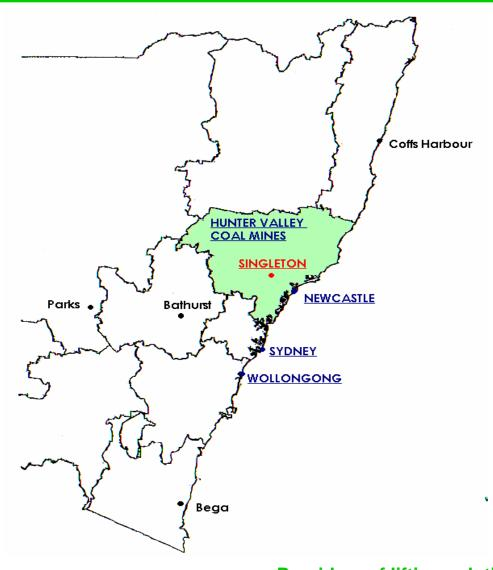
Acquisitive Growth

- Strategic opportunities:
 - 11% market share
 - 31% gearing after Bower's Acquisition.



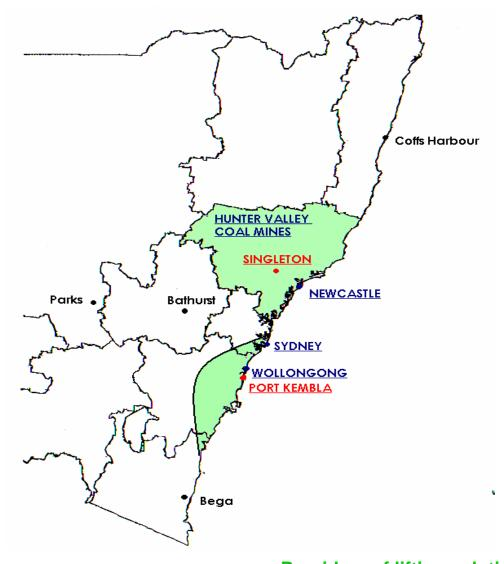










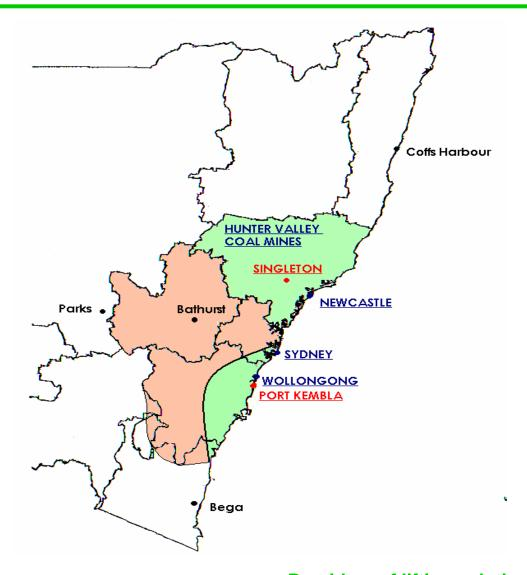


Providers of lifting solutions to Australia

Page 14







Bowers business overview & strategic rationale





Location: Increase Booms presence in NSW

Customers: Blue chip, mining customer base

Business 91% maintenance focused

segmentation:

Assets: Complimentary with Boom's Pork Kembla business

Market Position: Quality operations with high barrier to entry

Financial Revenue \$17.3m EBITDA \$4.5m

Valuation 3.6 times EBITDA \$16.3m Gross Purchase Price

Summary





- The successful integration of six acquisitions during 2003 04 in NSW, Qld, Vic and WA.
- Our strategic focus continues to centre on the themes of:
 - quality service,
 - scale of fleet,
 - capability of our people, and
 - the diversity of our customer base.
- BOOM will maintain a specific focus on the maintenance & engineering construction sectors.
- BOOM's ability to offer corporate clients a total quality lifting solution, is a major differentiator of our brand and service.
- BOOM will continue to pursue acquisition opportunities to enhance our strategic position.



BOOM Logistics Limited

Resolutions





Boom Logistics

Financial Statements & Reports



Re-election of Director Terrance A. Hebiton





Re-election of Director – Terrance A. Hebiton

| | Number of shares | % |
|---------------|------------------|------|
| FOR | 36,334,876 | 98.8 |
| AGAINST | 21,000 | 0.1 |
| OPEN PROXIES* | 418,816 | 1.1 |
| | | 100% |

^{*} The number of Chairman's open proxy votes are 349,816 (1.0%)

Note: These figures relate to the proxies lodged 48 hours prior to the meeting



Agenda Item 3 Directors Remuneration





Directors Remuneration

| | Number of shares | % |
|---------------|------------------|------|
| FOR | 33,099,125 | 99.0 |
| AGAINST | 150,840 | 0.5 |
| OPEN PROXIES* | 172,100 | 0.5 |
| | | 100% |

^{*} The number of Chairman's open proxy votes are 163,100 (0.5%)

Note: These figures relate to the proxies lodged 48 hours prior to the meeting

Providers of lifting solutions to Australia

ustralia Page 23



Agenda Item 4 Placement of Shares





Placement of Shares

| | Number of shares | % |
|---------------|------------------|------|
| FOR | 28,093,706 | 99.0 |
| AGAINST | 29,900 | 0.1 |
| OPEN PROXIES* | 245,445 | 0.9 |
| | | 100% |

^{*} The number of Chairman's open proxy votes are 176,445 (0.6%)

Note: These figures relate to the proxies lodged 48 hours prior to the meeting



Issue of Shares to Singleton Transport & Industrial Service Co. Pty Ltd





Issue of Shares to Singleton Transport & Industrial Service Co. Pty Ltd

| | Number of shares | % |
|---------------|------------------|------|
| FOR | 36,308,528 | 99.2 |
| AGAINST | 32,400 | 0.1 |
| OPEN PROXIES* | 245,445 | 0.7 |
| | | 100% |

^{*} The number of Chairman's open proxy votes are 176,445 (0.6%)

Note: These figures relate to the proxies lodged 48 hours prior to the meeting



Issue of Shares to Rod Harmon under the Employee Share Trust





Issue of Shares to Rod Harmon under the Employee Share Trust

| | Number of shares | % |
|---------------|------------------|------|
| FOR | 34,049,862 | 97.9 |
| AGAINST | 512,995 | 1.4 |
| OPEN PROXIES* | 232,100 | 0.7 |
| | | 100% |

^{*} The number of Chairman's open proxy votes are 163,100 (0.5%)

Note: These figures relate to the proxies lodged 48 hours prior to the meeting